



Hardy Fishing 24 Extended Wheelhouse

£41,500 • Brightlingsea United Kingdom (UK) • Used • 2000

Presented by

Peter Marchant
Phone: 44(0)1206302003

Morgan Marine

The Boatyard, Shipyard
Estate
CO7 0AR Colchester
United Kingdom (UK)



Details

Make:	Hardy
Model:	Fishing 24 Extended Wheelhouse
Year:	2000
Condition:	Used
Engine:	, 300 hp
Engine type:	
Length:	7.31 m (23.98 ft)
Beam:	2.74 m (8.99 ft)
Cabins:	0
Berths:	0



Morgan Marine



7zea.com

Description

EN

One-owner Hardy 24 Fast Fisher Extended Wheelhouse with Volvo Penta AD41 -A/DP supplied by us from new! A classic fast offshore Hardy Fishing 24 with the sought after extended wheelhouse. With full standing headroom throughout the large wheelhouse. The Fishing 24 has a unique reputation for excellent sea keeping in rough offshore conditions - she is a design category B boat, a vessel constructed to withstand wind speeds of up to 8 on the Beaufort scale and significant wave heights of up to 4 meters. Minimum running cost with the Volvo Penta AD41 -A/DP which is quiet and efficient - located at the stern, giving more space in the wheelhouse. Renowned for excellent sea keeping, this tough, fast, offshore fisherman is highly recommended. Lovingly cared for, this boat has one of the most comprehensive maintenance history files we have ever seen - see engine section below!

Deck: Fendering rope in great condition. Pulpit and Pushpit rails. Walk around decks. Deep cockpit. Sprint 600 electric windlass with Delta 6kg anchor, 30 metre chain and Stainless Steel bow plate protector. Stainless steel vertical grab pole. Stainless Steel radar arch. Grab rails. Roof bars. Self draining decks. GRP bathing platform fitted with snap davits. Auxiliary mount. 3x 55cm Fenders and 1x buoy fender. 21 inch stainless steel rail mounted flagpole. Pantograph stainless steel wipers. Stainless steel scuppers. Stainless steel flush fishing rod holders x2. Railblaza fish filleting table (2023).

Cabin: Forward 2 berth cabin with foredeck hatch. Wheelhouse with pilot seat and dash. Galley with sink and 2x gas burner cooker. Jabsco sea toilet with privacy curtain (New pump and valves fitted in 2023). 2x Bench seats in saloon with storage underneath.

Cockpit: Large accessible engine box with removable cushions. Helm seat with wheel and dash with controls including: rev / fuel / engine temperature / voltage gauges. Co-pilot seat with lift up galley underneath.

Electronics: Garmin GPS map 751 (2015). Raytheon GPS. Furuno colour Echo sounder FVC-600L. Raytheon Tridata ST60. Eltrim trim tabs. Sony Drive S Bluetooth music player. Icom VHF IC-M401 euro (2010). Ardic heating system and demister run from engine. Nav lights. Anchor lights. Cabin lights.

Machinery: Volvo Penta AD41 -A/DP with good fantastic service history. Henderson compac 50 hand bilge pump with hose and Rule 800gph automatic bilge pump x2. Benefitting from a major overall in 2024, this engine has been meticulously maintained with no expense spared. Everything and anything that has needed attention over the years has been professionally addressed meaning that this power unit is sure to provide the next owner many years of assured boating!

General information

Make:	Hardy
Model:	Fishing 24 Extended Wheelhouse
Year:	2000
Condition:	Used

Engine

Engine:	, 300 hp
Engine type:	

Measurements

Length:	7.31 m (23.98 ft)
Beam:	2.74 m (8.99 ft)
Deep:	0.76 m (2.49 ft)
Weight:	0 ()

Accommodation

Cabins:	0
Berths:	0



Hardy-Fishing-24-Extended-Wheelhouse-Pathfinder-main



Hardy-Fishing-24-Extended-Wheelhouse-on-water



Hardy-Fishing-24-Extended-Wheelhouse-fishing



Hardy-Fishing-24-Extended-Wheelhouse-fold-down



Hardy-Fishing-24-Extended-Wheelhouse-galley



Hardy-Fishing-24-Extended-Wheelhouse-table



Hardy-Fishing-24-Extended-Wheelhouse-electronics



Hardy-Fishing-24-Extended-Wheelhouse-Raymarine



Hardy-Fishing-24-Extended-Wheelhouse-chartplotter



Hardy-Fishing-24-Extended-Wheelhouse-storage



Hardy-Fishing-24-Extended-Wheelhouse-batteries



Hardy-Fishing-24-Extended-Wheelhouse-berth



Hardy-Fishing-24-Extended-Wheelhouse-back



Hardy-Fishing-24-Extended-Wheelhouse-rope



Hardy-Fishing-24-Extended-Wheelhouse-bow



Hardy-Fishing-24-Extended-Wheelhouse-engine



Hardy-Fishing-24-Extended-Wheelhouse-engine-2



Hardy-Fishing-24-Extended-Wheelhouse-deck-hose



Hardy-Fishing-24-Extended-Wheelhouse-engine-seating




Hardy-Fishing-24-Extended-Wheelhouse-overview



Hardy-Fishing-24-Extended-Wheelhouse-bench-seating



Hardy-Fishing-24-Extended-Wheelhouse-bench



Hardy-Fishing-24-Extended-Wheelhouse-pilot



Hardy-Fishing-24-Extended-Wheelhouse-compass



Hardy-Fishing-24-Extended-Wheelhouse-VHF



Hardy-Fishing-24-Extended-Wheelhouse-windlass



Hardy-Fishing-24-Extended-Wheelhouse-controls



Hardy-Fishing-24-Extended-Wheelhouse-dash



Hardy-Fishing-24-Extended-Wheelhouse-co-pilot-seat



Hardy-Fishing-24-Extended-Wheelhouse-doors



Hardy-Fishing-24-New-main-photo



Hardy-Fishing-24-New--fenders




Hardy-Fishing-24-New-side-view



Hardy-Fishing-24-New-on-the-water




Hardy-Fishing-24-New-snow



Hardy-Fishing-24-paperwork



Hardy-Fishing-24-engine-lift-out



Hardy-Fishing-24-pole



Hardy-Fishing-24-table



Hardy-Fishing-24-filter



Hardy-Fishing-24-toilet



Hardy-Fishing-24-back



Hardy-Fishing-24-side-back



Hardy-Fishing-24-trim-tabs



Hardy-Fishing-24-fendering



Hardy-Fishing-24-rails



Hardy-Fishing-24-deck



Hardy-Fishing-24-deck-2



Hardy-Fishing-24-engine-hatch



Hardy-Fishing-24-doors



Hardy-Fishing-24-steps



Hardy-Fishing-24-engine-hatch



Hardy-Fishing-24-front-bow



Hardy-Fishing-24-windows



Hardy-Fishing-24-roof



Hardy-Fishing-24-side-walk



Hardy-Fishing-24-deck



Hardy-Fishing-24-side-view



Hardy-Fishing-24-main



Hardy-Fishing-24-back



Hardy-Fishing-24-windlass



Hardy-Fishing-24-anchor-locker



Hardy-Fishing-24-anchor-with-chain

Morgan Marine

The Boatyard, Shipyard Estate
CO7 0AR Colchester
United Kingdom (UK)

Phone: 44(0)1206302003

<https://morganmarine.com>

